

# **NERSC Science Highlights**

A selection of scientific results produced by NERSC users.

### September, 2010







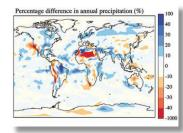


### NERSC Scientific Accomplishments, Q3CY2010



### **Proteins**

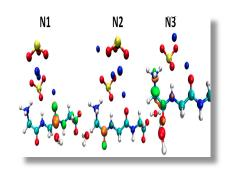
A newly-developed technique yields the first reliable interpretation of spectra in one of the most important problems of biophysical chemistry. (Prendergast, LBNL)



U.S. DEPARTMENT OF

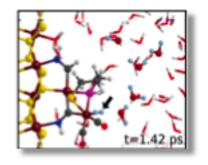
### Climate

Studies point to intense tropical-cyclone activity as a reason for unusual climatic conditions that prevailed during the early Pliocene, 5 million to 3 million years ago. (A. Fedorov, Yale)



### Climate

Researchers have discovered the exceptional role that flowering plants play in in global climate, keeping our world cool and damp. (Lee / Boyce, U. Chicago)



### Astrophysics

A quantum leap in supernova understanding has been obtained by researchers using a 3-D radiation-hydro code on NERSC's Franklin. (Burrows, Princeton; Bell, LBNL)



**Energy Resources** 

and first-principles molecular-


be good models for hydrogen

production catalysts.

(R. Car, Princeton)

State-of-the-art electronic structure

dynamics show why enzymes may



# Nuclear Physics

NERSC's PDSF and HPSS are the main U.S. computing resources for the ALICE experiment at the LHC. (P. Jacobs, LBNL)



Office of Science



## **New Method Sheds Light on Protein-Salt Interactions**

**Objective:** First-principles calculation of X-ray absorption spectra for key biological and chemical systems

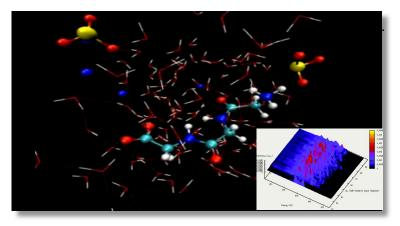
Implications: Ability to detect subtle differences in molecular structure in the (native) liquid state.

- Accomplishments: Newly-developed technique yields first reliable molecularlevel interpretation of spectra in one of the most important problems in biophysical chemistry.
- Another important example of synergy between experiment & simulation;
- Combination of several simulation methods to produce a single result common at NERSC
- NERSC resources allow application at unprecedented system sizes

BES



#### D. Prendergast, R. Saykally (LBN



Simulation of triglycine polypeptide and dissolved sodium sulfite in water. Viewing multiple snapshots of this simulation suggests a new mechanism for a phenomenon first observed over 100 years ago. The insert shows the calculated spectrum.

Proceedings of the National Academy of **Sciences** August 10, 2010 / vol. 107 / no. 32







**Objective:** NERSC's PDSF and HPSS are the main U.S. computing resources for the ALICE experiment at the LHC.


*Implications*: ALICE is a forefront experiment for the study of dense QCD matter, achieved through the collision of very heavy ions at high energy.

- Accomplishments: NERSC computing and storage resources for ALICE are available to more than 1,000 collaborators worldwide via the ALICE Grid.
- ALICE has already produced a publication based on 284 events recorded in the detector on the first day of the LHC's operation.

NERSC: PDSF, with its incremental upgrade capability, is a key part of a distributed Tier-2 ALICE computing facility.

NP





Left: Trace of one of the first 7-TeV particle collisions registered by the ALICE detector from two oppositely rotating proton beams. Right: View of a NERSC HPSS tape robot that will help store the expected 60TB per month of ALICE data.

Eur. Phys. Journal C, 11 December 2009





## "Sweaty" Flowers Cool the World

**Objective:** Improve the representation of terrestrial carbon processes in coupled carbon-climate models.

NATIONAL ENERGY RESEARCH SCIENTIFIC COMPUTING CENTER

*Implications*: More accurate prediction of future atmospheric  $CO_2$  levels and the timing and magnitude of climate change.

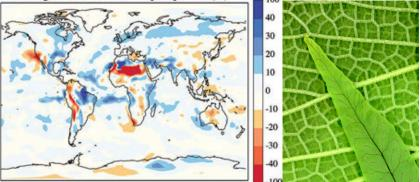
Accomplishments: Discovered that the world is a cooler, wetter place because of flowering plants.

• Due to higher vein density in flowering plants, which are more efficient at transpiring water back into the sky, where it can return to Earth as rain.

*NERSC:* Used CAM, the Community Atmosphere Model, on Bassi.

#### J-E. Lee, C.K. Boyce (U Chicago)

Percentage difference in annual precipitation (%)



Left: Blue regions of this world map show where annual precipitation is higher because of flowering plants, according to NERSC supercomputer simulations. Right: comparison of vein density in two leaves – the one from a flowering plant is eight times higher.

Proceedings of the Royal Society



tran-spire |tran'spī(ə)r|B, June 16, 2010.verb [intrans.]1 occur; happen : I'm going to find out exactly what transpired.2 Botany (of a plant or leaf) give off water vapor through the stomata.



## What's Pliocene Got to Do With it?


**Objective:** Explore feedback between ocean overturning circulation and tropical cyclones, especially to understand climate during the Pliocene epoch (3-5M years ago).

Implications: Many climate factors during Pliocene were the same as today; yet temperatures were ~4 °C warmer than today. Why? What role did cyclones play?

- Accomplishments: Used a fully-coupled ocean-atmosphere circulation model to reconstruct frequency & distribution of cyclones during the Pliocene.
- Showed that cyclones were much more frequent and longer-lasting than today.
- This "fed back" to result in further warming.

**NERSC:** Computations done using CCSM, CAM, and a statistical cyclone model on Franklin (240 cores for runs and 1-4 cores for post-processing).





nature

A coupled climate/ hurricane simulation run at NERSC has shown that cyclone activity in the central Pacific during the early Pliocene (5 to 3 million years ago), a period often taken as a close analogue to contemporary global warming, may have contributed to maintaining a permanent El Niño-like state.







NATIONAL ENERGY RESEARCH SCIENTIFIC COMPUTING CENTER



## You Need 3D to Watch Stars Explode

**Objective:** Understanding supernova core collapse – perhaps the single most energetic event in the cosmos.

*Implications*: Despite their importance no supernova has even been completely modeled from first principles.

Accomplishments: Used CASTRO radiationhydrodynamics code; explored the spatial dimension dependence of neutrino heating.

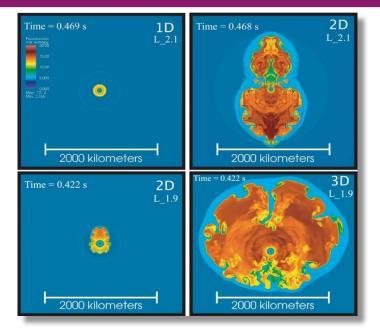
- Found that likelihood of an explosion is a direct function of dimensionality: 3D>2D>1D
  - Effect is larger than many science effects such as relativity & scattering

HEP

- Quantum leap in supernova understanding.
- Suggests that computer power is key limit.

**NERSC:** NISE recipient; runs on Franklin use 256-16,384 cores, typically 8,192; Visualization using ViSIT on Franklin

#### A. Burrows, J. Nordhaus (Princeton); J. Bell, A. Almgren (LBNL)



Comparison of simulations showing the importance of higher spatial dimensionality. In the top two panels, only the 2-D simulation on the right yields a supernova explosion. In the bottom two the 3-D simulation (right) is vastly different from that of the corresponding 2D run (left).

The Astrophysical Journal 720 (2010) 694





#### Simulation of Electrocatalytic Hydrogen ERSC **Production by a Bio-inspired Catalyst** SCIENTIFIC COMPUTING CENTER

**Objective: Simulation-based design of a** catalyst for hydrogen production using an enzyme's active site as the foundation.

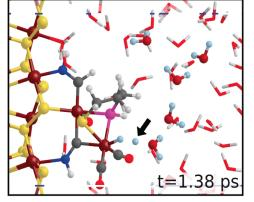
NATIONAL ENERGY RESEARCH

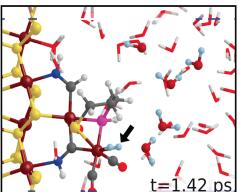
Implications: Economically sustainable production of bulk hydrogen from water – a clean, renewable route to hydrogen energy.

- Accomplishments: State-of-the-art electronic structure and first-principles molecular-dynamics studies of an enzyme's metal center attached to an electrode in water.
- First-principles molecular-dynamics simulations at an
- advanced level of system complexity

**NERSC: Uses NERSC-compiled versions of** Quantum ESPRESSO and CPMD software (and this is the group that *invented* CPMD)

#### R. Car, A. Selloni (Princeton)





Two snapshots from a molecular dvnamics simulation showing hydrogen being assembled on a catalyst from two hydrogen ions (see the arrow in both figures). After this the hydrogen molecule is released.

J. Chemical Theory & Computation, vol 6(11) pp 3490-3502 (2010)







## **About the Cover**

Low swirl burner combustion simulation. Image shows flame radical, OH (purple surface and cutaway) and volume rendering (gray) of vortical structures. Red indicates vigorous burning of lean hydrogen fuel; shows cellular burning characteristic of thermodiffusively unstable fuel.

Hydrogen plasma density wake produced by an intense, right-to-left laser pulse. Volume rendering of current density and particles (colored by momentum orange - high, cyan - low) trapped in the plasma wake driven by laser pulse (marked by the white disk) radiation pressure. 3-D, 3,500 Franklin-core, 36-hour LOASIS experiment simulation using VORPAL by Cameron Geddes, LBNL. Image courtesy of Cameron

Numerical study of density driven flow for CO<sub>2</sub> storage in saline aquifers. Snapshot of CO<sub>2</sub>

thereby improving the security of CO<sub>2</sub> storage. Image courtesy of George Pau, LBNL

concentration after convection starts. Density-driven velocity field dynamics induces convective fingers that enhance the rate by which CO<sub>2</sub> is converted into negatively buoyant aqueous phase,

Simulated using an adaptive projection code. Image courtesy of John Bell, LBNL.





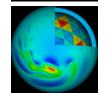




False-color image of the Andromeda Galaxy created by layering 400 individual images captured by the Palomar Transient Factory (PFT) camera in February 2009. NERSC systems analyzing the PTF data are capable of discovering cosmic transients in real time. Image courtesy of Peter Nugent, LBNL.



The exciton wave function (the white isosurface) at the interface of a ZnS/ZnO nanorod. Simulations performed on a Cray XT4 at NERSC, also shown. Image courtesy of Lin-Wang Wang, LBNL.



Simulation of a global cloud resolving model (GCRM). This image is a composite plot showing several variables: wind velocity (surface pseudocolor plot), pressure (b/w contour lines), and a cut-away view of the geodesic grid. Image courtesy of Professor David Randall, Colorado State University.



Office of Science

Geddes..

